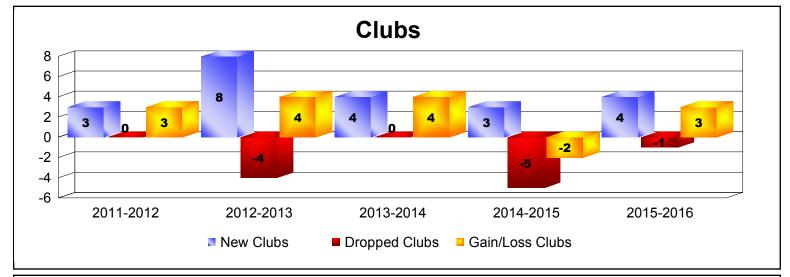
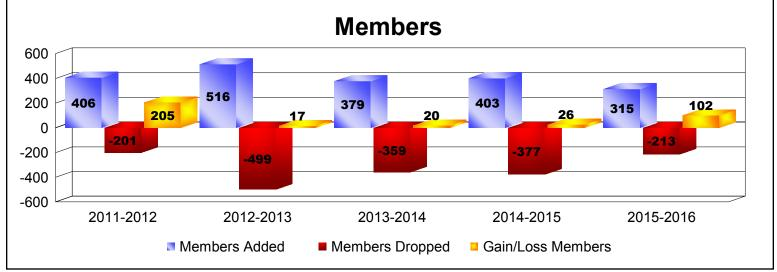
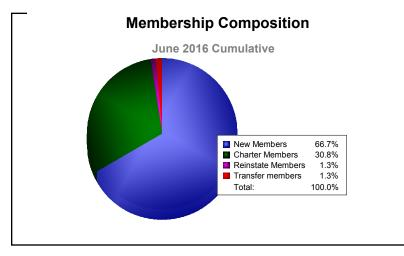
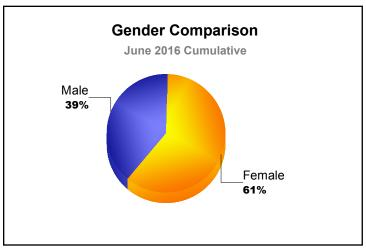
District E 4 As of June 2016 Cumulative

Year	New Clubs	Dropped Clubs	Gain/ Loss Clubs	New Members	Charter Members	Reinstate Members	Transfer Members	Total Member Added	Total Members Dropped	Gain/ Loss Members
2011-2012	3	0	3	279	85	40	2	406	-201	205
2012-2013	8	-4	4	222	183	110	1	516	-499	17
2013-2014	4	0	4	171	149	59	0	379	-359	20
2014-2015	3	-5	-2	258	112	26	7	403	-377	26
2015-2016	4	-1	3	210	97	4	4	315	-213	102
Average	4	-2	2	228	125	48	3	404	-330	74









MBR0065 Page 1 of 1 9/15/2016 10:41:59AM